

CastleMoore Seasonal Advantage Portfolio

September 2024



Investment Objectives

• To gain exposure to seasonal trends occurring in the equity and fixed income markets using a combination of seasonal, technical, and fundamental analysis to tactically allocate positions.

Investment Strategies

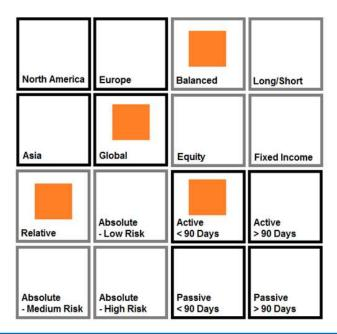
Invest in stocks that are included in the S&P 1500 Index and TSX
 Composite, as well as all marketable North American listed Exchange
 Traded Funds (including fixed income and international oriented ETFs).

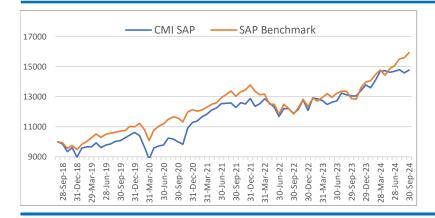
What are the Primary Risks?*

• Company specific and stock market risks.

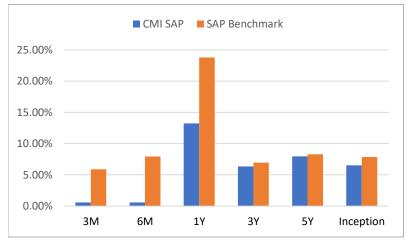
Who Should Invest?

• This portfolio is appropriate for investors with previous active equity management experience and/or a moderate level of risk tolerance and return objectives.





Key Measures		
CMI SAP	SAP Benchmark	
0.58%	5.88%	
0.58%	7.92%	
13.24%	23.77%	
6.35%	6.96%	
7.94%	8.28%	
6.52%	7.84%	
1.97%	2.49%	
	CMI SAP 0.58% 0.58% 13.24% 6.35% 7.94% 6.52%	



Top Holdings		
Asset Name	Weight	
iShares 7-10 Year Treasury Bond ETF	26.60%	
BMO Emerging Markets Bond Hedged to CAD Index	10.20%	
United States Cash	10.10%	
BMO Mid Federal Bond Index ETF	8.00%	
ProShares VIX Mid-Term Futures ETF	7.00%	
Invesco CurrencyShares Japanese Yen Trust	6.90%	
Canadian Cash	6.50%	
iShares GSCI Commodity Dynamic Roll Strategy ETF	6.10%	
iShares S&P/TSX Composite High Div Idx ETF	5.30%	
SPDR S&P Insurance ETF	5.30%	

All performance figures and values are net of management and performance fees. Returns are calculated using a time weighted calculation, include currency effects and consolidate accounts under the portfolio model which may include off model holdings. Data is provided by Ndex Systems Inc..

The SAP Benchmark is calculated based on a weighted average of the TSX Composite Index, the S&P 500, and the US 7-10 Year Treasury Bond price.

^{*} All investments involve risk. Past performance is not an indicator or guarantee of future performance. The value of securities can change from day to day and due to many variables including but not limited to, market and economic conditions, interest rates, currency fluctuations, inflation and political events.