

CastleMoore Seasonal Advantage Portfolio





Investment Objectives

• To gain exposure to seasonal trends occurring in the equity and fixed income markets using a combination of seasonal, technical, and fundamental analysis to tactically allocate positions.

Investment Strategies

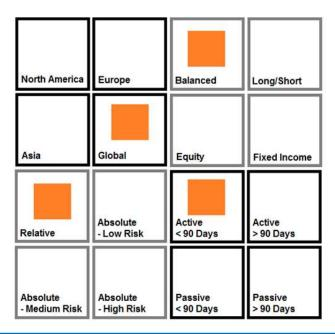
• Invest in stocks that are included in the S&P 1500 Index and TSX Composite, as well as all marketable North American listed Exchange Traded Funds (including fixed income and international oriented ETFs).

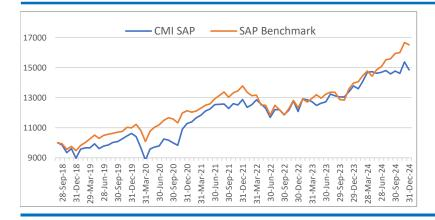
What are the Primary Risks?*

• Company specific and stock market risks.

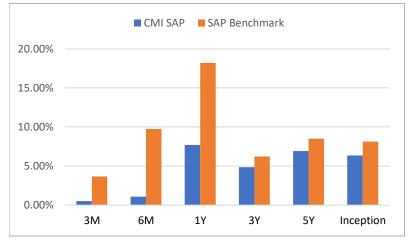
Who Should Invest?

• This portfolio is appropriate for investors with previous active equity management experience and/or a moderate level of risk tolerance and return objectives.





Key Measures			
Statistic	CMI SAP	SAP Benchmark	
3M Rate of Return	0.50%	3.65%	
6M Rate of Return	1.08%	9.74%	
1Y Rate of Return	7.69%	18.21%	
3Y Annual Rate of Return	4.86%	6.22%	
5Y Annual Rate of Return	6.92%	8.49%	
Rate of Return since Inception	6.34%	8.13%	
Annual Volatility	2.27%	2.02%	



Top Holdings		
Asset Name	Weight	
SPDR S&P 500 ETF Trust	16.30%	
BMO NASDAQ 100 Equity Index ETF	12.40%	
Invesco S&P 500 Eql Wght Technology ETF	10.20%	
SPDR S&P Retail ETF	10.10%	
Invesco Global Listed Private Equity ETF	10.00%	
iShares Global Agriculture Idx Fund	9.80%	
iShares US Small Cap Index ETF	8.00%	
SPDR S&P Semiconductor ETF	7.20%	
Invesco Leisure and Entertainment ETF	7.10%	
Purpose Bitcoin ETF C\$ Hedged	5.10%	

All performance figures and values are net of management and performance fees. Returns are calculated using a time weighted calculation, include currency effects and consolidate accounts under the portfolio model which may include off model holdings. Data is provided by Ndex Systems Inc..

The SAP Benchmark is calculated based on a weighted average of the TSX Composite Index, the S&P 500, and the US 7-10 Year Treasury Bond price.

^{*} All investments involve risk. Past performance is not an indicator or guarantee of future performance. The value of securities can change from day to day and due to many variables including but not limited to, market and economic conditions, interest rates, currency fluctuations, inflation and political events.